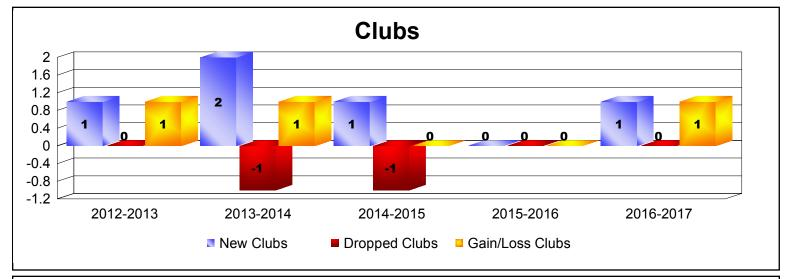
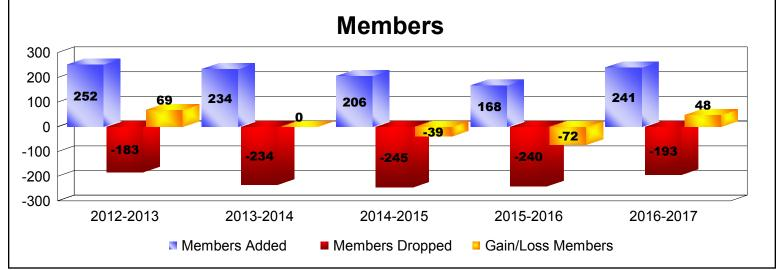
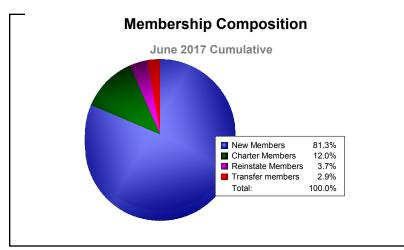
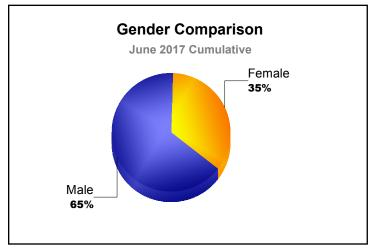
District 22 W
As of June 2017 Cumulative

Year	New Clubs	Dropped Clubs	Gain/ Loss Clubs	New Members	Charter Members	Reinstate Members	Transfer Members	Total Member Added	Total Members Dropped	Gain/ Loss Members
2012-2013	1	0	1	166	73	5	8	252	-183	69
2013-2014	2	-1	1	153	58	6	17	234	-234	0
2014-2015	1	-1	0	154	32	10	10	206	-245	-39
2015-2016	0	0	0	152	2	5	9	168	-240	-72
2016-2017	1	0	1	196	29	9	7	241	-193	48
Average	1	0	1	164	39	7	10	220	-219	1









MBR0065 Page 1 of 1 7/21/2017 12:48:37PM